

### DATA SHEET

### **LKOFFxxUPyyy**

19" Wall mounted cabinet 450 or 600 depth

### **BENEFITS**

- Loading capacity up to 5 kg per unit.
- 4 Galvanized steel 19" mounting: automatic mass recovery
- Discret and nice design to integrate easily in the environment



#### **APPLICATIONS**

The 19" wall cabinet LKOFF has an elegant design and can be installed in all office environments while offering a perfect starting point for cabling distribution.

It's delivered assembled which saves time during the installation.

#### **DESCRIPTION** -

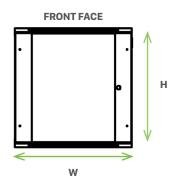
- Black 19 " Wall cabinet RAL 9005
- smoked glass front door
- Removable and reversible front door
- Door with 1 point lock
- Side panels: 1 locking point without key
- 4 mountings (front and back)
- Natural ventilation throught perforation of the top side and front of the wall cabinet
- Pre-cut for cable entry (dust brushes provided)
- Loading capacity 5 kg by unit



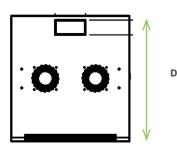


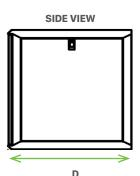
# DATA SHEET

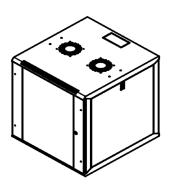
#### **DRAWINGS AND DIMENSIONS**











#### WALL CABINET DEPTH 450

ITEMS	HEIGHT	WIDTH	USEFUL WIDTH	DEPTH	LOADING CAPACITY
LKOFF6UP450	310	565	526	450	30 kg
LKOFF9UP450	443	565	526	450	45 kg
LKOFF12UP450	645	565	526	450	60 kg
LKOFF15UP450	747	565	526	450	75 kg

#### WALL CABINET DEPTH 600

ITEMS	HEIGHT	WIDTH	USEFUL WIDTH	DEPTH	LOADING CAPACITY
LKOFF9UP600	443	565	526	600	45 kg
LKOFF12UP600	645	565	526	600	60 kg
LKOFF15UP600	747	565	526	600	75 kg
LKOFF18UP600	840	565	526	600	90 kg



# DATA SHEET

#### **RELATED PRODUCT**

	ITEMS	DESCRIPTIONS		
FAN	LKOFFAN1V	Block 1 fan for LKOFF		
	LKCOFFAN2V	Block 2 fans for LKOFF		
WHEELS	LKOFFWHEEL	Set of 4 wheels for LKOFF		
FIXED SHELVES	49PM1U250G	Modem plate 1U depth 250 mm		
	BPF1U450AD	Fixe shelf adjust 1u depth 450 mm		
	BPG1U350	Slid shelf adjust 1u depth 350 mm		

#### ORDER INFORMATION -

#### WALL CABINET DEPTH 450

ITEMS	NOMBER OF U	DESCRIPTION	PACKAGING
LKOFF06UP450	6	19" wall mounted cabinet 6 U 450 depth	unit
LKOFF09UP450	9	19" wall mounted cabinet 9 U 450 depth	unit
LKOFF12UP450	12	19" wall mounted cabinet 12 U 450 depth	unit
LKOFF15UP450	15	19" wall mounted cabinet 15 U 450 depth	unit

#### WALL CABINET DEPTH 600

ITEMS	NOMBER OF U	DESCRIPTION	PACKAGING
LKOFF09UP600	9	19" wall mounted cabinet 9 U600 depth	unit
LKOFF12UP600	12	19" wall mounted cabinet 12 U 600 depth	unit
LKOFF15UP600	15	19" wall mounted cabinet 15 U600 depth	unit
LKOFF18UP600	18	19" wall mounted cabinet 18 U 600 depth	unit