

# DC10C0F6U

10" 6U BLACK WALL MOUNTED CABINET

# **BENEFITS**

- Wall mounted cabinet 10"
- Available in 6U for office or residential application
- Reversible front door with 180° opening for a better access to the panel
- Large range of 10" accessories are available



## **DESCRIPTION / APPLICATIONS**


- Large range of 10" accessories are available
- Reinforced 1.5 mm steel structure
- Aperture with brush for cable entry from the top
- Finition BLACK RAL 9005
- Galvanized steel bottom (ground return 4 wall mounting points)
- Removable and reversible Front door with securit glass and 1 point lock
- 10''mounting adjustable in depth
- Load capacity 30 Kg

This document is confidential, and is the property of Multimedia Connect. Multimedia Connect own the copyright, and the document must not be copied or changed in any form, wholly or in part without written permission from Multimedia Connect. The contents of this document must be disclosed to any other person or persons. The caracteristics related to this document are not contractual, and can be modified without warning.






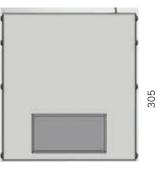
#### DRAWINGS AND DIMENSIONS



Front view



top view





Rear view

side view

## RELATED PRODUCT

ITEMS	DÉSIGNATION	
DC10GC1U	10'' cable management panel 3 rings	
DC100BXU	10'' blank panel 1U	
DC10PM1U	10" sliding plate 350mm depth 350mm	
DC104PC	10" power distribution unit U sockets	

## ORDERING INFORMATION

ITEMS	NOMBER OF U	DESCRIPTION	LOAD CAPACITY	PACKAGING
DC10C0F6U	6	Wall mounting cabinet 10" depth 300 mm - 6U	30KG	unité

This document is confidential, and is the property of Multimedia Connect. Multimedia Connect own the copyright, and the document must not be copied or changed in any form, wholly or in part without written permission from Multimedia Connect. The contents of this document must be disclosed to any other person or persons. The caracteristics related to this document are not contractual, and can be modified without warning.

